

UX Playbook for Retail

Collection of best practices to delight your users

Ecommerce playbook at a glance

Creating frictionless experiences across the funnel

After looking at several hundred retail sites, we realized that there were certain universal UX elements that helped create a frictionless shopping experience. This list aims to expand on the 25 Retail Principles and provide a checklist for improving your mobile site experience across 6 key site areas:



rather than large dropdowns

Ecommerce playbook at a glance

Creating frictionless experiences across the funnel

Home / landing page	Menu & navigation	Search	Category / product	Conversion	Form optimization
Clear CTA above the fold	Show consolidated menu	Include search	Have a value prop at every point in the funnel, including	Don't redirect into checkout after adding to cart	Mark required fields with an asterisk
Have descriptive CTAs	If foot traffic is important, include a store locator button	Make search visible	category and product pages	Limit your exit points at	Use inline validation
Clear benefit-oriented value prop above the fold	in the menu	Use auto-suggestions	Allow users to sort/filter large number of products easily	checkout	Use autofill
	If calls are important, include	Implement spelling correction		Use pagination or a progress	
Don't use full page interstitials	click-to-call at the top of every page	Always return results	Add urgency elements	bar if more than 2 steps in conversion flow	Reduce number of fields (remove optional fields, use
Remove automatic carousels			Have price info above the fold		full name instead of first/last,
Display top categories on homepage	Keep menu options on one page	Include previous or top searches	on product pages Have secondary CTAs that	Re-iterate value prop at conversion point	hide company and address line 2 by default, hide billing by default)
Use legible font sizes	For main product categories, order by traffic volume. If		facilitate x-device, like wishlist, email or call	Have descriptive CTAs	Use correct keypads
Ose legible forit sizes	using subcategories, organize		errial of call	Allow users to continue on	Ose correct keypads
Use social proof	alphabetically		If large number of products, add reviews	another device by emailing or saving for later	Don't use dropdowns for inputs with < 4 options,
	Include post sales activities in the menu			Allow checkout as guest	instead opt for buttons
				onconductuo guodi	Use steppers, sliders, or open
				Add value prop around why	field input for numerical entry

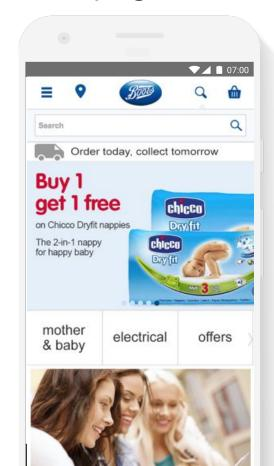
someone should create an

account

All recommendations should be A/B tested!

What can we learn from "Best-In-Class"

Homepage best-in-class (large inventory): Boots



Problem to solve: Does my site provide what the user wants?

- Clear CTA: Search
- Clear Value proposition: 1) order today, collect tomorrow
- Consolidated menu with hamburger and cart
- Location icon to drive foot traffic
- Top categories on homepage
- Legible font sizes
- No revolving carousels
- No full page interstitials

Further optimizations: label icons in the menu

Homepage best-in-class (specialty): Warby Parker

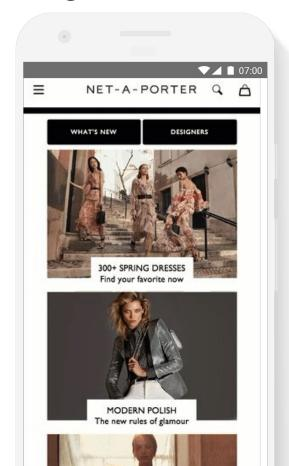


Problem to solve: Does my site provide what the user wants?

- Consolidated nav bar with easy to find menu
- Clear, easy to find CTAs
- ☐ Benefit oriented value prop -- '\$95/pair'
- ☐ Top categories/ways people would shop-- Sunglasses/eyeglasses, men/women
- ☐ Has other key actions like find a location, learn more
- ☐ Has key contact information at the bottom of the page
- Non-intrusive app banner

Further optimizations: Label icons in the menu, don't use ghost buttons


Navigation best in class: Net-a-Porter



Problem to solve: Can my user browse their interests quickly and easily?

- Consolidated menu with hamburger and cart
- Menu options kept on single page
- Post sales actions like 'Register' and 'Signin' are included above the fold in menu
- Initial categories ordered by traffic volume
- Subcategories ordered alphabetically
- Easy to move back
- ☐ Bonus: Uses dynamic menu rather than expanders

Navigation best in class: Macy's

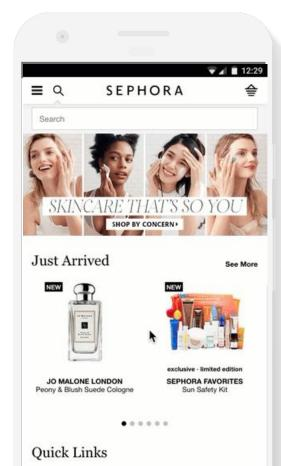


Problem to solve: Can my user browse their interests quickly and easily?

- Consolidated menu with hamburger and cart
- Menu options kept on single page
- Post sales actions like 'Register' and 'Sign-in' are included above the fold in menu
- Initial categories ordered by traffic volume
- Easy to move back or out of menu
- ☐ Bonus: Uses dynamic menu

Further optimizations: Label icons in the menu, make sure animations meet RAIL standards

Search best in class: Sephora

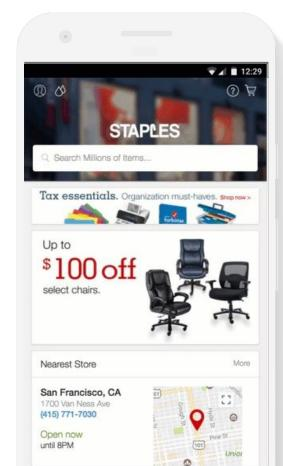


Problem to solve: How do I help my user find what they're looking for quickly?

- Search bar is visible
- Uses typing suggestions-- both products and categories
- ☐ Uses auto-correct for common spelling mistakes
- □ Always returns results
- ☐ Shows previous searches

Further optimizations: Label icons in the menu, make sure animations meet RAIL standards

Search best in class: Staples




Problem to solve: How do I help my user find what they're looking for quickly?

- Search bar is visible
- Uses typing suggestions-- both products and categories
- ☐ Shows recent searches and trends
- ☐ Shows previous searches
- Uses auto-correct for most misspellings

Further optimizations: label icons

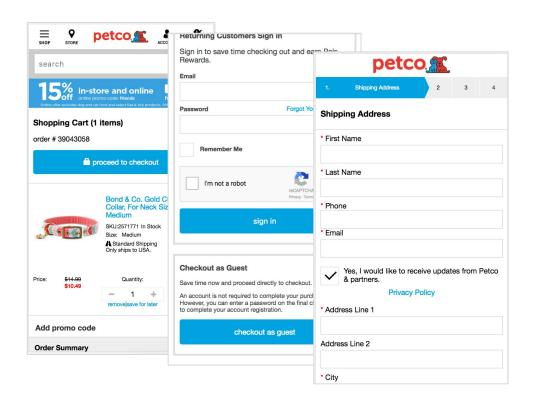
Category/Product best in class: Sephora



Problems to solve:

- Can my users find a product to fit their needs?
- How can I continue their interest if they don't want to convert in the moment
- ☐ Value prop is at every step of the funnel
- ☐ Ability to filter/sort results on search and category pages
- Number of results returned for category/searches
- Product and pricing info above the fold on product pages
 Secondary CTAs for wishlist (heart) and find in store
- Readable product descriptions
- Since larger number of products, have reviews

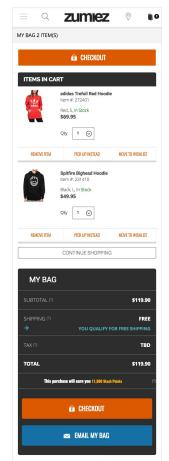
Cart/Conversion best in class: Petco

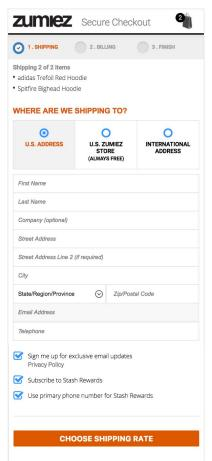


Problems to solve:

- How do I make the buying process as easy as possible?
- If a user doesn't want to convert in the moment, how do I get them to do so later?
- Value prop is at every in cart (15% off)
- Can edit quantity or 'save for later'
- ☐ Checkout as guest is possible
- Give value prop around why users should create an account and that they can register after checkout.
- Exit points limited once on forms
- Use pagination for multi-step checkout process

Cart/Conversion best in class: Zumiez



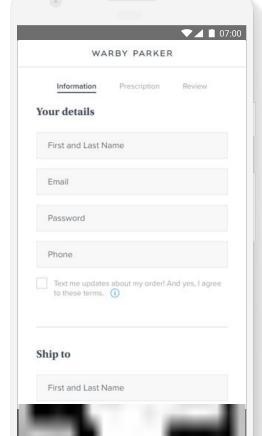


Problem to solve:

- How do I make the buying process as easy as possible?
- If a user doesn't want to convert in the moment, how do I get them to do so later?
- Can edit quantity in cart
- Facilitates x-device with 'Move to Wishlist', 'Pickup Instead', as well as 'Email My Bag'
- Checkout by guest as default
- Exit points limited once past cart
- Shows checkout is secure
- ☐ Use pagination for multi-step checkout process
- Uses descriptive CTAs like 'Choose Shipping Rate' rather than 'Continue' or 'Next', which gives users a expectations around next steps

Form optimization best in class: (Single Page): Warby

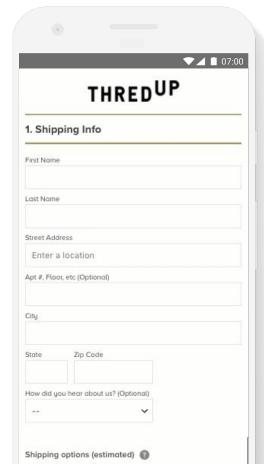




Problem to solve: How do I help users pay quickly and easily?

- Reduced number of fields -- First and last name consolidated, no second address line
- Don't make user input password twice
- ☐ In-line validation (green dots)
- Notification if a field is skipped
- Auto-fill used
- Address info uses Google Places API to autofill 5 shipping fields
- Credit card field doesn't expand until clicked into
- BIlling is shipping by default
- Customer service contact capabilities at the bottom

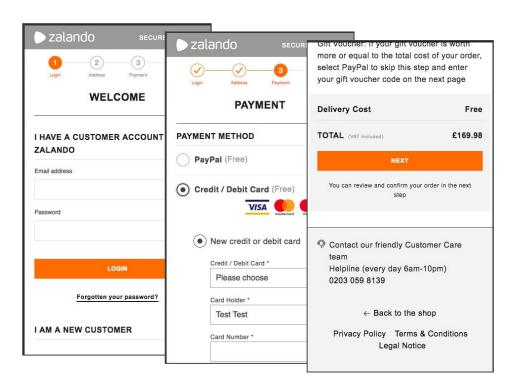
Form optimization best in class: (Single Page): ThredUp



Problem to solve: How do I help users pay quickly and easily?

- Exit points limited after cart
- Reduced number of fields -- No second address line, no optional info
- Auto-fill used
- ☐ In-line validation (section turns green)
- Address info uses Google Places API to autofill 5 shipping fields
- Credit card fields use correct keypads
- BIlling is shipping by default
- □ Value prop around 'free shipping & returns' at bottom
- ☐ Customer service contact capabilities at the bottom

Form optimization best in class: (Multi-Step): Zalando



Problem to solve:

How do I help users pay quickly and easily?

- Exit points limited after cart
- Pagination at top so that the user understands progress and can move backwards/forwards
- Calls out security at top of page
- Customer service info at the bottom with hours
- Address lookup
- ☐ Uses inputs rather than dropdowns for options with 2 choices (payment, delivery)
- Uses correct keypads

Homepage / Landing Page

Playbook at a glance

Creating frictionless experiences across the funnel (RETAIL)

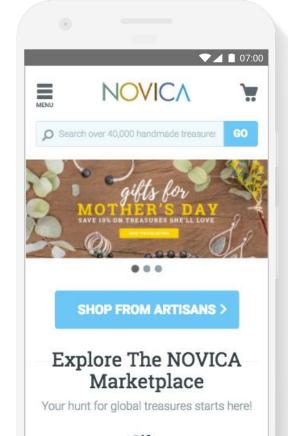
Home / landing page	Menu & navigation	Search Category / prod	uct	Conversion Form optimization
Section	Homepage/Landing Page	Ease of implementation	Impact	Key Metric
Key suggestion	Clear CTA above the fold	Easy	High	Clicks on CTA, Bounce rate
	Have descriptive CTAs	Easy	Medium	Clicks on CTA, Bounce rate
	Clear benefit-oriented value prop above the fold	Easy	High	Bounce Rate, CVR
	Don't use full page interstitials	Easy	High	Bounce Rate
	Remove automatic carousels	Easy	High	Bounce Rate
	Display top categories on homepage	Medium	High	Bounce Rate, Clicks on category
	Use social proof	Easy	Medium	CVR
	Use legible font sizes (16px+)	Easy	High	Time on site

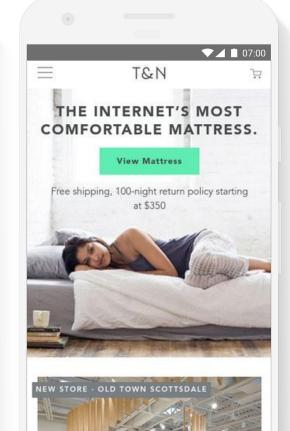
Display a clear CTA above the fold (specialty retail)

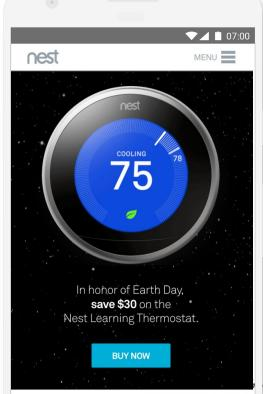
warbyparker.com

tuftandneedle.com

nest.com



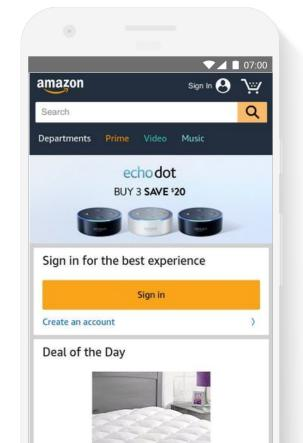


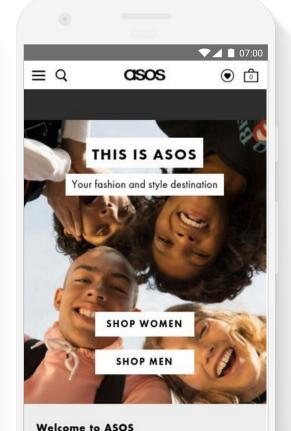



ogle

Display a clear CTA above the fold (large inventory)

amazon.com asos.com nike.com







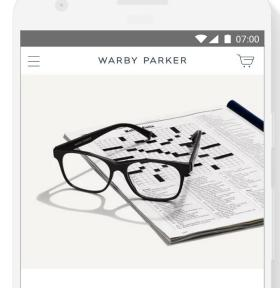
way in gear that gets you out there

Have descriptive CTAs (not next, shop, continue)

warbyparker.com

tuftandneedle.com

nest.com



Find your perfect frames

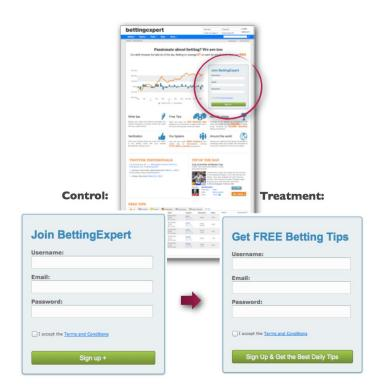
Answer a few quick questions and we'll suggest some great-looking frames to try on at home-for free!

Take the quiz





Benefit oriented call-to-actions



BettingExpert.com tweaked the **form copy** (headline & button text), led to an increase of **33% in membership sign-ups**

Original: Sign Up

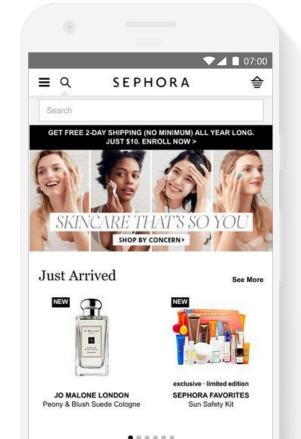
Test: Sign Up & Get the Best Daily Tips

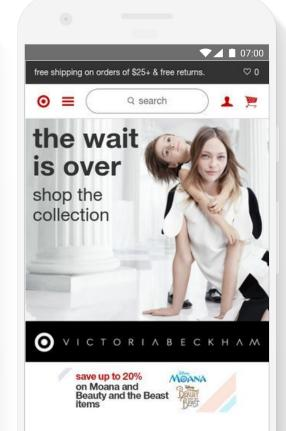
Research:

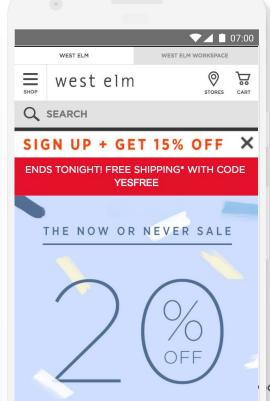
- Contentverge.com, 7 Universal Conversion
 Optimization Principles Report
- Good UI- loss aversion vs gains for CTAs
- Good UI- benefit vs task buttons

Display a clear benefit-oriented value prop above the fold

sephora.com target.com westelm.com

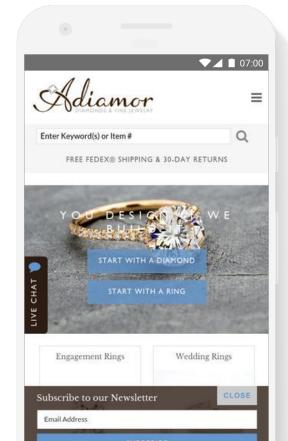


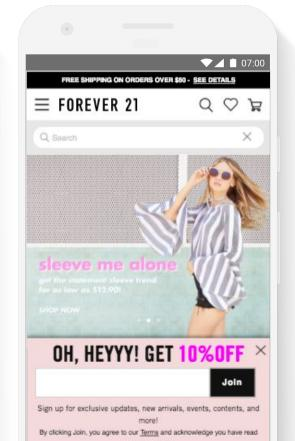




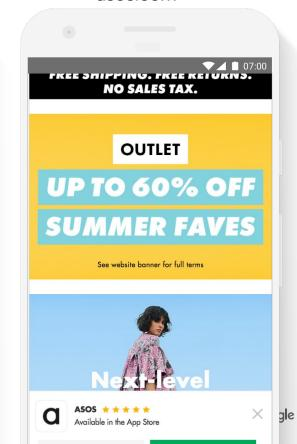
Don't use full page interstitials

adiamor.com forever21.com






asos.com

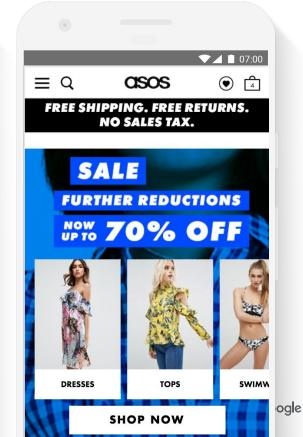


Remove automatic carousels, instead opt for user initiated

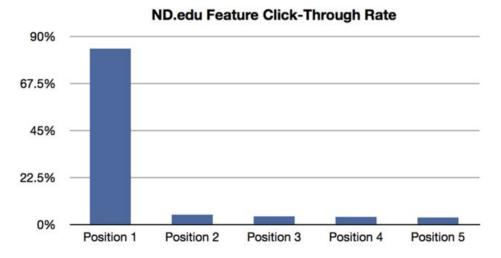
novica.com macys.com asos.com







Research shows that carousels rarely work



Luke Wroblewski

@lukew

.@erunyon basically that data tells me don't use carousels. cc/ @brad_frost

Reply Retweet * Favorite ••• More

Carousels can be perceived as banners and therefore will be ignored. The user should always be in control.

Automatic image sliders or carousels on homepage should be avoided or the frequency should be decreased.

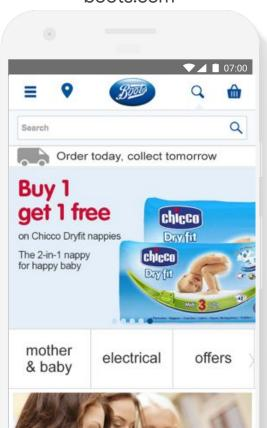
- Reason #1: Human eye reacts to movement (and will miss the important stuff)
- Reason #2: Too many messages equals no message
- Reason #3: Banner blindness.

Research:

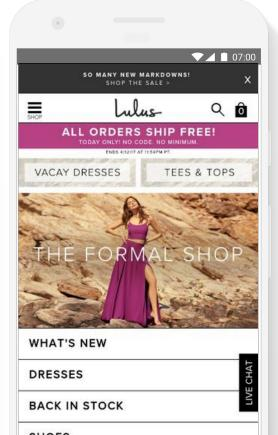
- Conversion XL
- ClickZ
- Widerfunnel
- NN Group
- Erik Runyon

Show top categories on homepage

boots.com



lulus.com



victorianplumbing.co.uk



ogle

Show top categories on homepage

■ 1 07·00

petco.com

petco.

free \$15 eGift card with your \$50 order

20% off

+ free shipping

with @repeat delivery

shop cat food

search

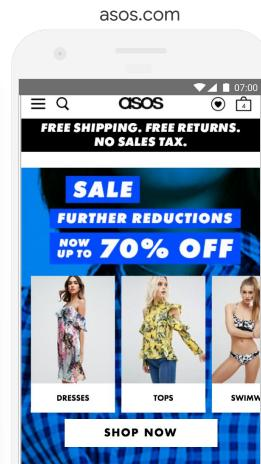
Dog

Cat


Fish

Small Animal

shop dog food

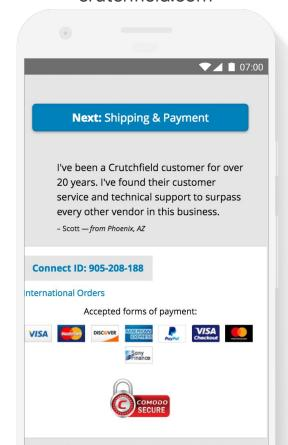


crutchfield.com

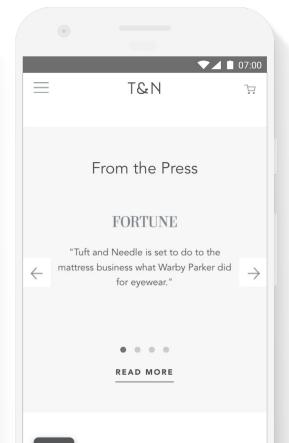


Use social proof


crutchfield.com



tuftandneedle.com



poshmark.com



Menu & Navigation

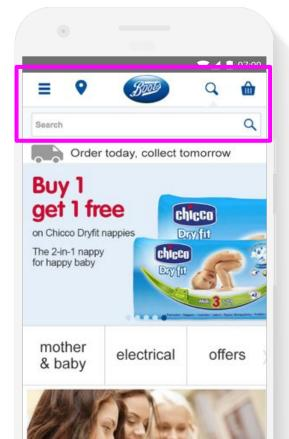
Playbook at a glance

Creating frictionless experiences across the funnel (RETAIL)

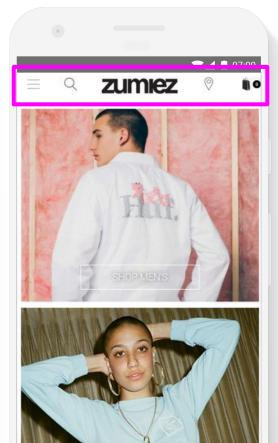
Home / landing page	Menu & navigation	earch Category / produc	et C	Conversion Form optimization
Section	Menu & Navigation	Ease of implementation	Impact	Key Metric
Key suggestion	Show consolidated menu	Medium	High	Pages/visit increase
	If calls are important, include click-to-call at the top of every page	Easy	High	Clicks on icon
	If foot traffic is important, include a store locator button in the menu	Easy	High	Clicks on icon
	Keep menu options on one page	Medium	Medium	Pages per visit
	For main product categories, order by traffic volume	Easy	Medium	Pages per visit
	If using subcategories, organize alphabetically	Easy	Medium	Pages per visit
	Include post sales activities in the menu	Easy	Medium	Pages per visit

Show consolidated menu (less than 1/5 of page)

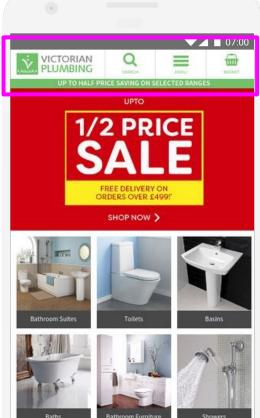
boots.com



zumiez.com



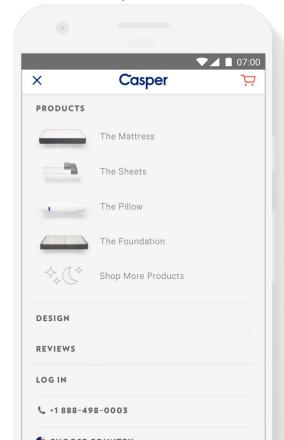
victorianplumbing.com

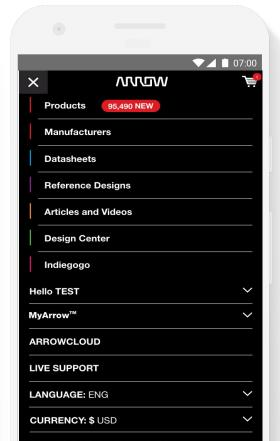


If calls are important, include phone icon/number in menu

casper.com





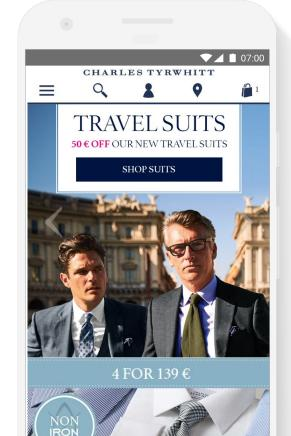


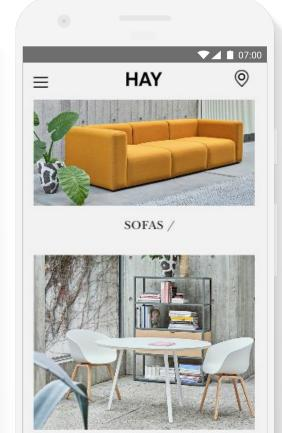
If you have a physical store, include store locator icon in header or menu

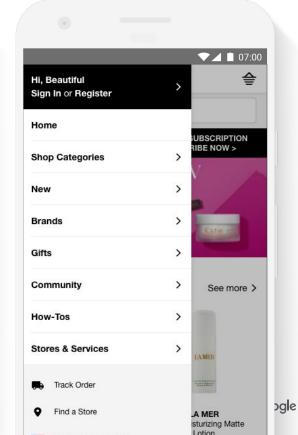
charlestyrwhitt.com

hay.com

sephora.com



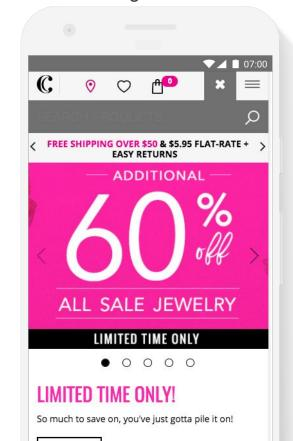





Additional: store location examples

charmingcharlie.com

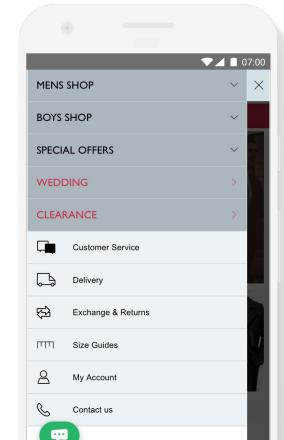
zumiez.com

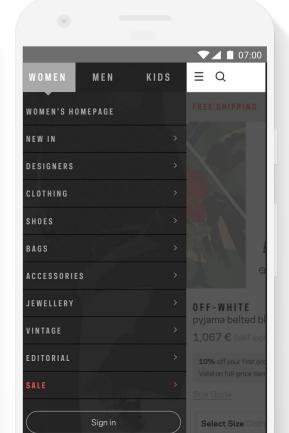


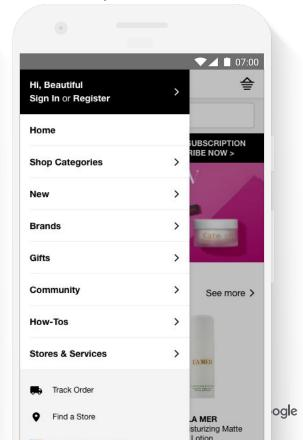


Keep the menu on one page, use a dynamic menu or expanders

dobell.co.uk farfetch.com sephora.com

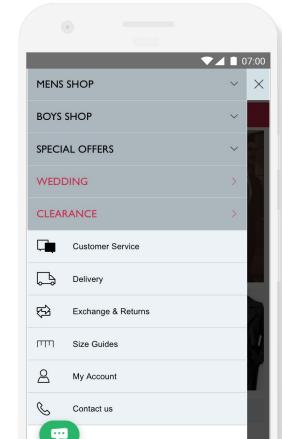


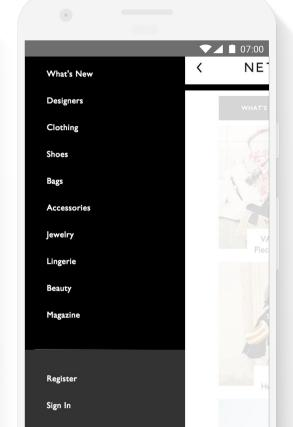


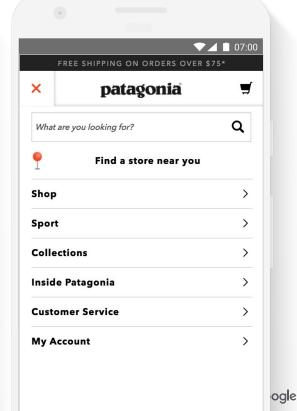


Include post-sales actions like customer service in the menu

dobell.co.uk netaporter.com patagonia.com

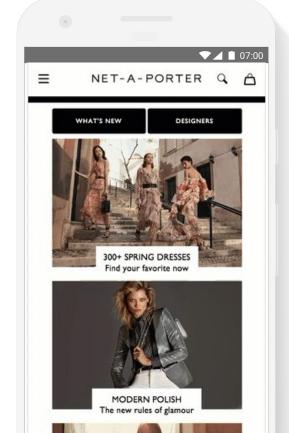


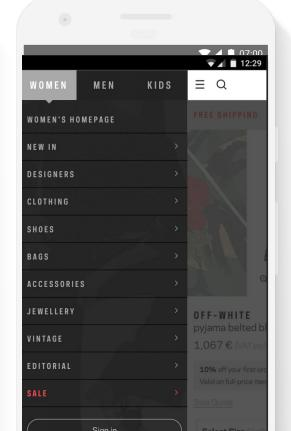





Consider implementing a dynamic menu that allows for better visual hierarchy

netaporter.com farfetch.com macys.com





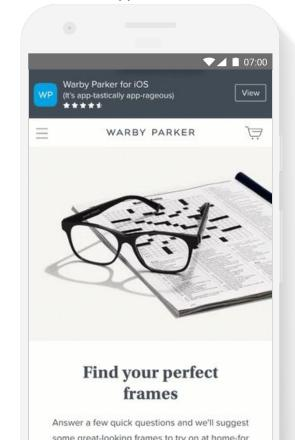


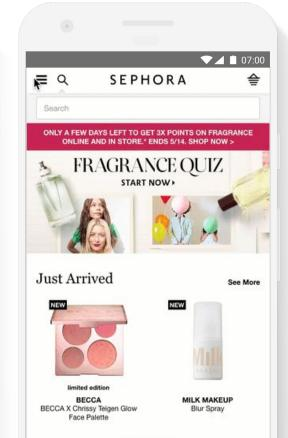
Additional: dynamic menu examples

warbyparker.com







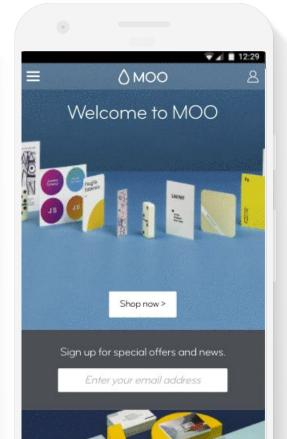




Bonus: consider a floating menu that sticks as users scroll

cos.com moo.com lyst.com







Bonus: consider bottom-down navigation

wordery.com

fandango.com

RUY MOVIE TICKETS AND GET 50% OF MOVIES + TV SHOWS ON FANDANGONOW BUY TICKETS

MARCH MOVIE MADNESS
Buy tickets and get 50% off movies + TV

GET OUT

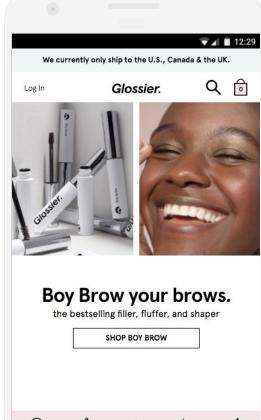
R. 1 hr 44 min


FANDANGO

NOW PLAYING



glossier.com





Search

Playbook at a glance

Creating frictionless experiences across the funnel (RETAIL)

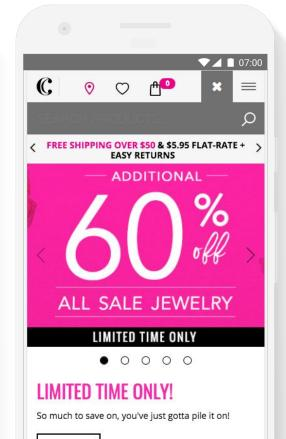
Home / landing page	e Menu & navigation	Gearch Category / produ	uct	Conversion Form optimization
Section	Menu & Navigation	Ease of implementation	Impact	Key Metric
Key suggestion	Include search	Hard	High	% traffic w/ searches, cvr
	Make search visible	Easy	High	% traffic w/ searches, search depth
	Use auto-suggestions	Medium	High	Bounce rate on traffic w/ searches, search depth
	Implement spelling correction	Medium	Medium	Bounce rate on traffic w/ searches, search depth
	Always return results	Medium	Medium	Bounce rate on traffic w/ searches, search depth
	Include previous or top searches	Medium	Medium	Bounce rate on traffic w/ searches, search depth

Google

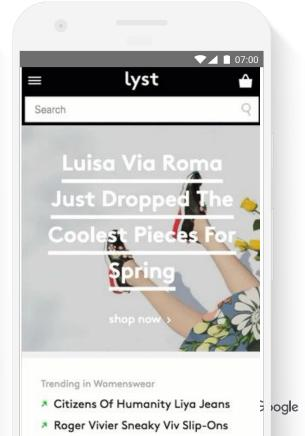
Feature a prominent search bar

wordery.com ▼⊿ 🗓 07:00 wordery a ★ Shop **CHILDREN'S BOOKS FASHION BIBLES** SHARE 🖂 🚹 💟 SUBSCRIBE TO NEWSLETTER

charmingcharlie.com



lyst.com




Prominent search (users that search are 200% more likely to convert on average)

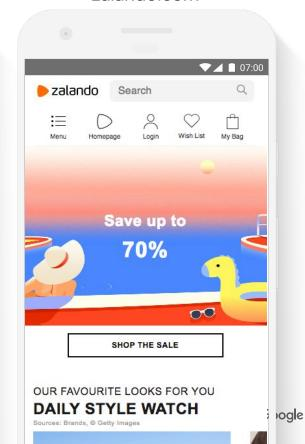
petco.com



amazon.com

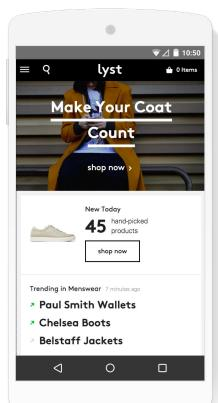


zalando.com

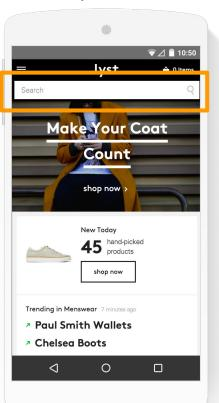


Case Study: LYST

Before Search Icon



After Sticky search bar



Results:

Changing search placement – Replacing the search icon with a search box aimed to enable users to locate the search function more easily.

Increased usage 43% on desktop, 13% on mobile

Full case study link

If not used correctly site search can lead to bad user experience



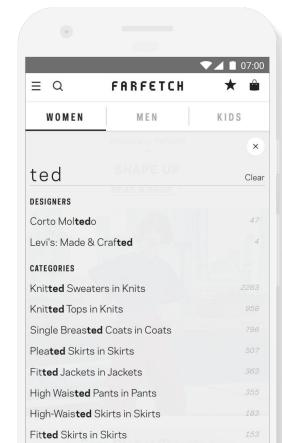
- 22% of searches give zero results
- 85% of searches don't return what the user is looking for
- 80% will abandon the website

Case studies:

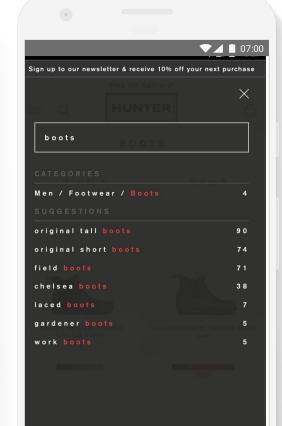
- Lyst
- Mango
- <u>Luisaviaroma</u>

Use auto-suggestions

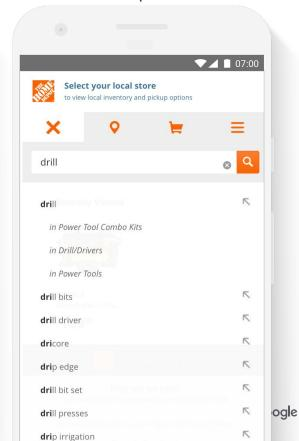
farfetch.com



hunterboots.com



homedepot.com

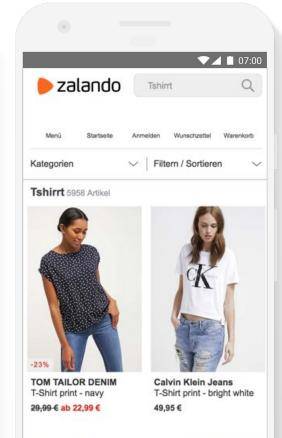


Implement spelling corrections

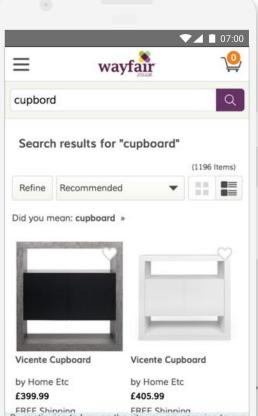
asos.com

▼⊿ ■ 07:00 asos • -Refine Relevance T-Shirrr We also searched for 't shirt' 11,800 styles found 2 PACK €28.17 €63.38 Jack & Jones 2 Pack T-Shirt In Ted Baker Melange Crew Neck T-Slim Fit

zalando.com

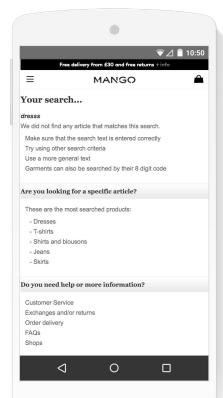


wayfair.com

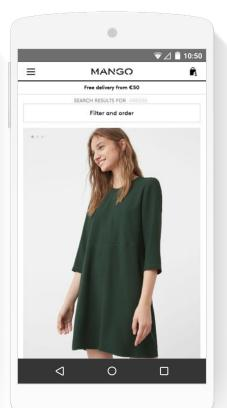


Case Study: MANGO

Before: No typo correction



After: Automatic correction



Results:

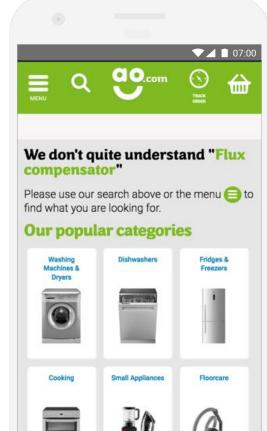
Improved search— Implemented algorithm to correct for typos and show results among other changes.

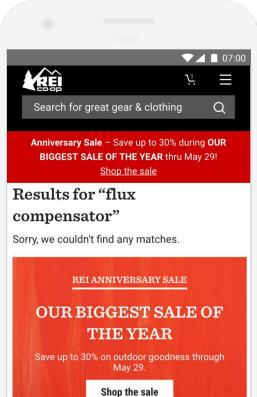
- 4.5% uplift in mobile conversion rate
- 3.85% rise in mobile revenue

Full case study link

Always return results

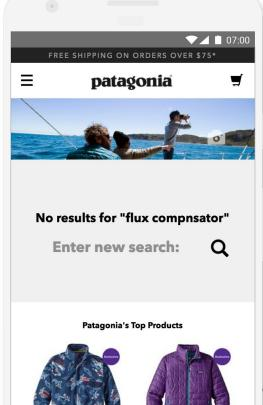
ao.com





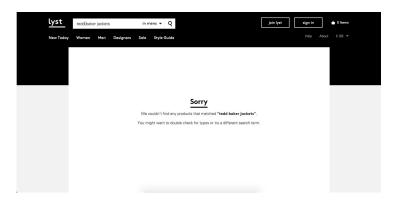
rei.com

patagonia.com

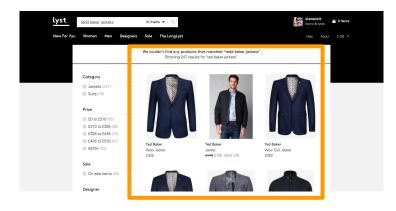


Case Study: LYST

Before: No typo correction



After: Automatic correction



Results:

Improving search results- by adding an algorithm that returned product results without an exact match.

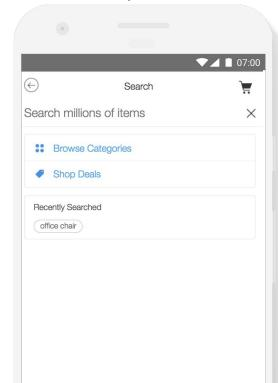
Increased page views 15%

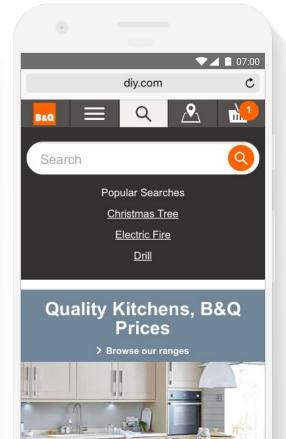
Case study link

Include previous or past searches

m.staples.com







Category/Product

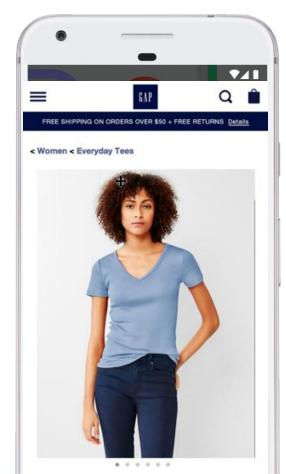
Playbook at a glance

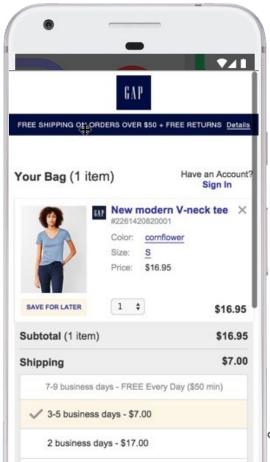
Creating frictionless experiences across the funnel (RETAIL)

Home / landing page	Menu & navigation Se	carch Category / produc	ct	Conversion	Form optimization
Section	Menu & Navigation	Ease of implementation	Impact	Key Metric	
Key suggestion	Have a value prop at every point in the funnel, including category and product pages	Easy	High	cvr, exit rate a	fter add to cart
	Allow users to sort/filter large number of products easily	Medium	High	bounce rate o	n category/search pages
	Make sure filtering is useful	High	High		
	Add urgency elements	High	High	cvr	
	Display price info above the fold on product pages	Easy	High	Add to cart, cv	vr, bounce rate
	Make sure product descriptions are readable	Easy			
	If large number of products, add reviews	High	High	time on site, c	vr

Include value prop at every step of the funnel, including category & product pages

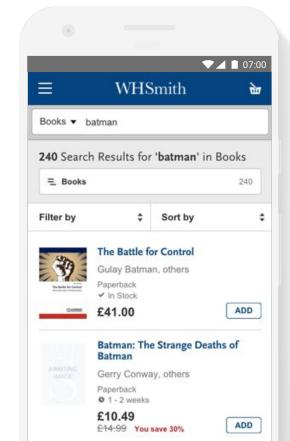


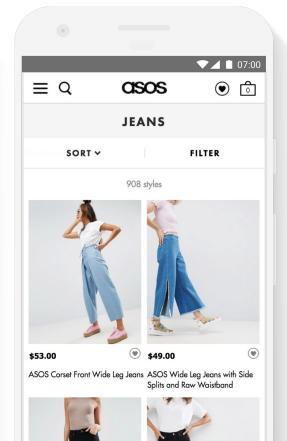


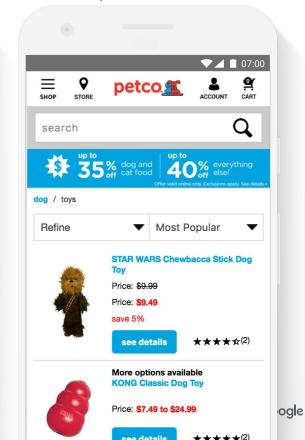


Enable users to easily sort/filter for products

whsmith.com asos.com petco.com

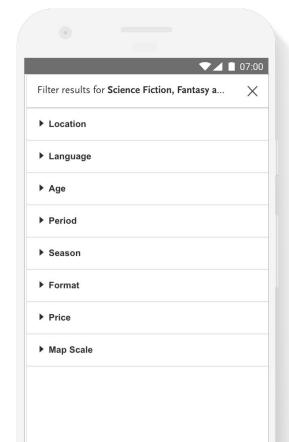




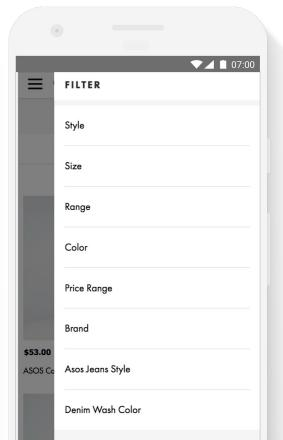


Make sure filtering is useful

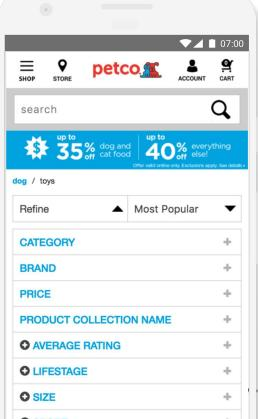
amazon.com



asos.com



petco.com



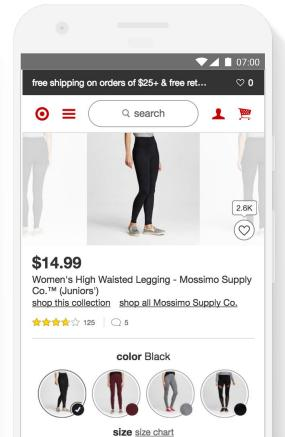
ogle

Have price info above the fold on product pages

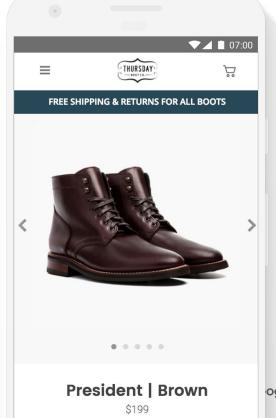
whsmith.com



target.com



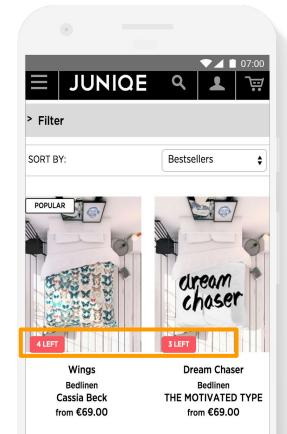
thursdayboots.com



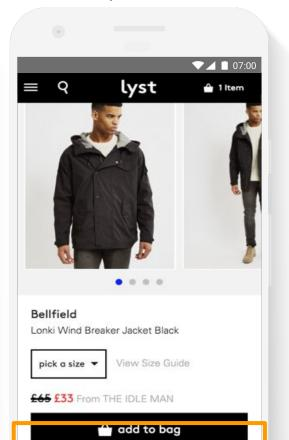
ogle

Add urgency elements

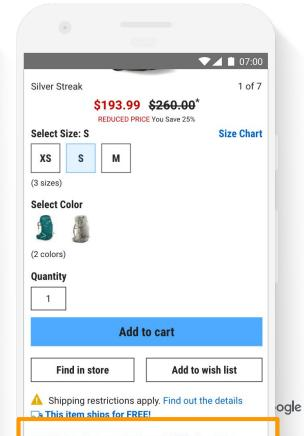
juniqe.com



lyst.com



rei.com

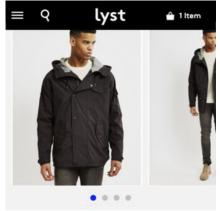


Research

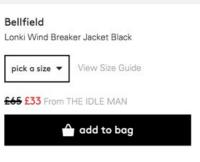
Urgency is a powerful motivator, if done well. There are 3 ways to create urgency:

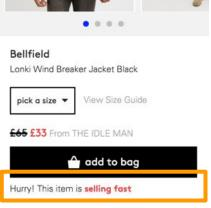
- Quantity limitations (Only 3 tickets left at this price)
- Time limitations (Discounted tickets until July 1st)
- Contextual limitations (Father's Day is coming, get a gift now)

Case Study: LYST



■ Q lyst • 1ltem





Highlighted urgency - By showing on product pages items selling quickly

Result: 17% increase in CVR

Case study link

Before

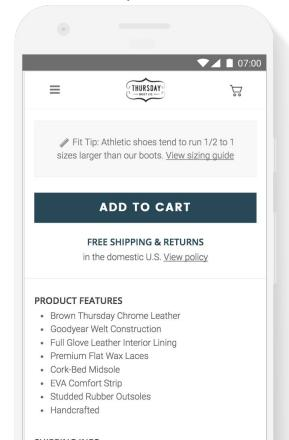
Shipping & Poturns

Dotaile

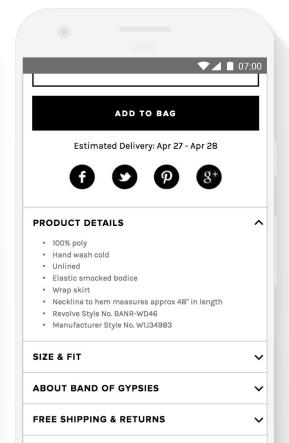
After

Make sure product descriptions are readable (use bullets, easy to skim content)

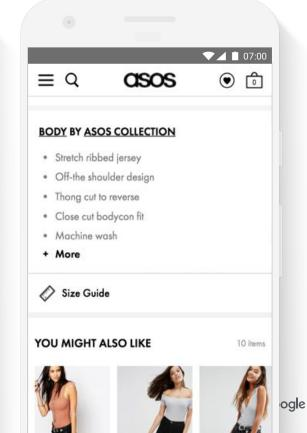
thursdayboots.com



revolve.com



asos.com

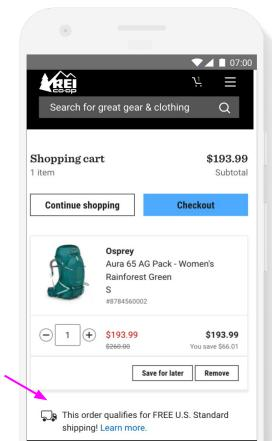


Reiterate value prop at conversion point

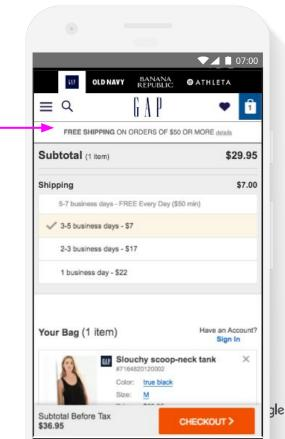
junique.com €25.00 POPULAR incl. tax excl. shipping Available: delivery in 4 to 6 working days **ADD ITEM TO CART** ✓ Free shipping for all orders over 69 € Free returns ✓ Secure payment f Share Recommend Pinit PRODUCT DETAILS Slim, lightweight, printed 3D iPhone case. Allows full access to all ports and buttons. Durable hard

chall with coratch recistant high aloce coating

rei.com

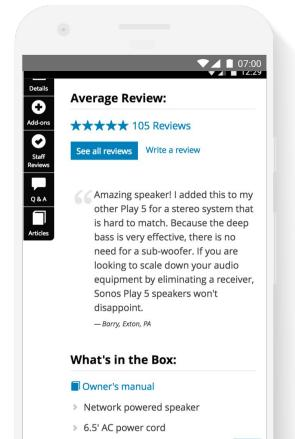


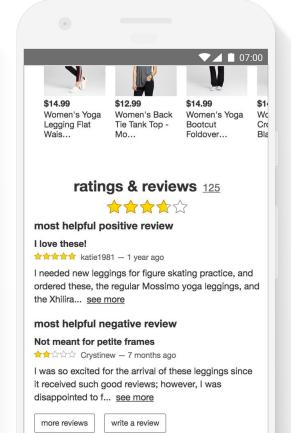
gap.com

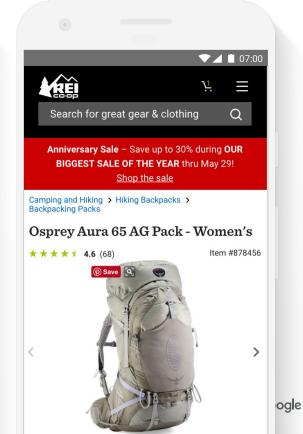


Bonus: if large number of products, add reviews

crutchfield.com target.com rei.com

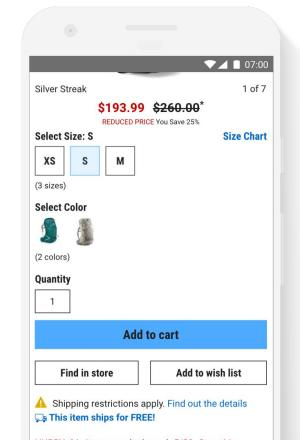


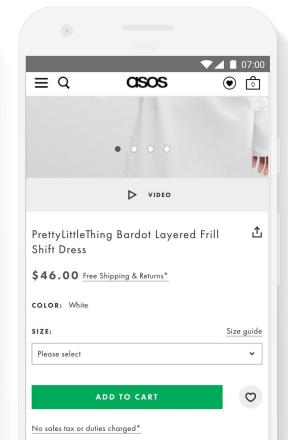


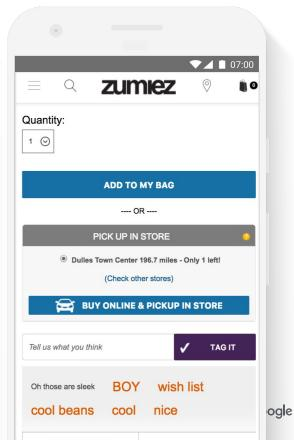


Bonus: add secondary CTAs for additional conversion actions

rei.com asos.com zumiez.com





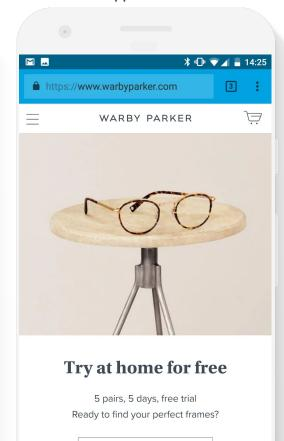


Bonus: match browser elements to your brand (info how, research)

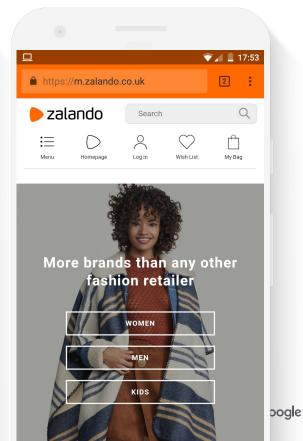
wayfair.co.uk



warbyparker.com



zalando.co.uk



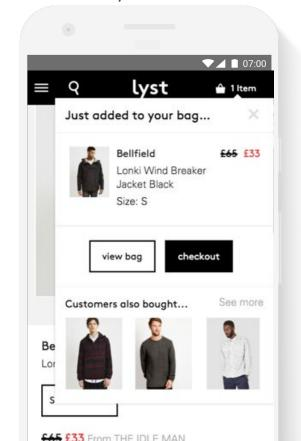
Conversion

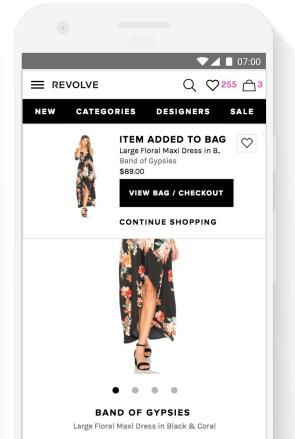
Conversion checklist

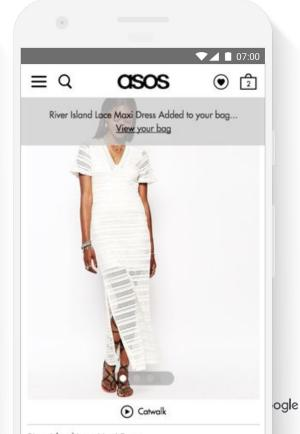
Home / landing pa	ge Menu & navigation Searc	h Category / product	Convers	ion Form optimization	on
Section	Conversion	Ease of implementation	Impact	Key Metric	
Key suggestion	Don't redirect into checkout after adding to cart	Medium	High	pages/visit, cart size, AOV	
	Re-iterate value prop (typically free shipping) in the cart	Easy	Medium	CVR, exit rate	
	Allow users to update their carts (change quantity with steppers, remove)	Medium	Low	CVR, exit rate	
	Allow users to continue on another device by emailing or saving for later	High	High	cross device conversions, track as micro-conversion	
	Limit your exit points during the conversion flow	Medium	High	CVR, exit rate	
	Allow checkout as guest	Medium	High	CVR, exit rate	
	Let users sign up/sign in with social	Medium	Medium	CVR, exit rate	
	Add value prop around why someone should create an account	Easy	Medium	Signup rate, exit rate	
	Use pagination or a progress bar if more than 2 steps in conversion flow	Medium	High	CVR, exit rate	
	Have descriptive CTAs	Easy	Low	CVR, exit rate	Google

Don't redirect after adding to cart, instead use a modal with options

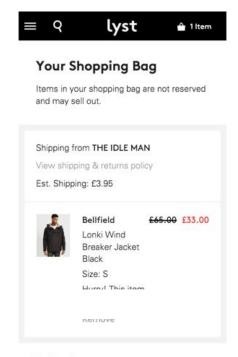
lyst.com revolve.com asos.com





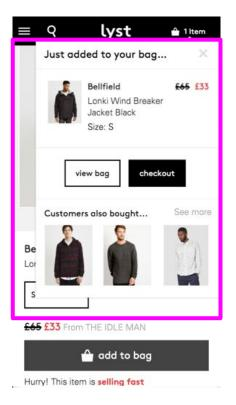


Case Study: LYST



Order Summary

BeforeUser redirected to the cart



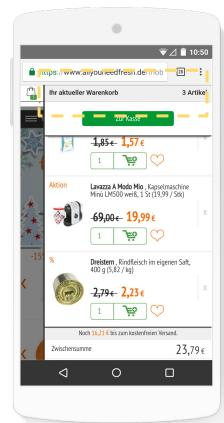
Lyst: Upgraded the add-to-cart process- Adding pop out add to cart rather than redirecting to cart page

• 4% higher average order value

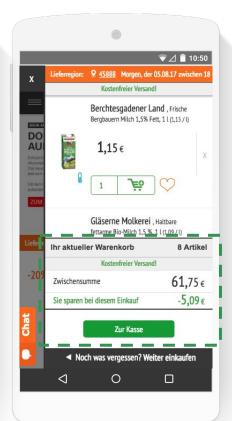
Additional info:

- Give users the option to
 - keep shopping (x out or keep shopping button)
 - view bag
 - or checkout directly

Case Study: AllYouNeedFresh



Before



What they did

- Moving delivery date options to the start of the checkout process
- Adding a "continue to checkout" call to action in the basket at the bottom of the checkout
- Automatically determining the customer's credit card type rather than having users select from a drop-down
- Matching field length to the length of the input
- Exposing title options through segmented controls
- Using labels instead of placeholders for form fields
- Enlarging the "save" call to action and making it more noticeable by adding contrast

Results

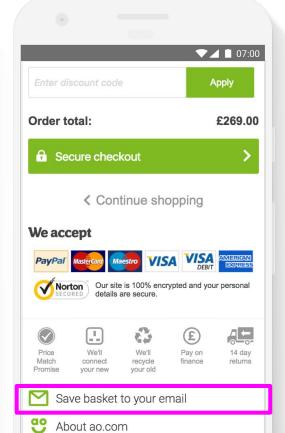
- Transactions via mobile grew 51%
- Mobile CVR improved 14%
- Drop-offs from order confirmation page dropped by 21%

Case study link

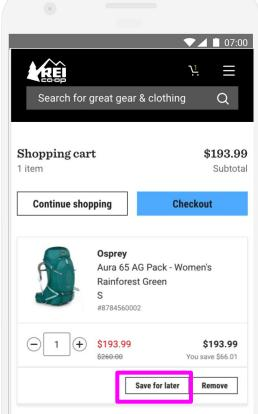
Facilitate x-device movement in the cart

zumiez.com ▼⊿ 1 07:00 zumiez 10 MY BAG SUBTOTAL (?) \$69.95 SHIPPING (?) FREE > YOU QUALIFY FOR FREE SHIPPING TAX (?) TBD TOTAL \$69.95 This purchase will earn you 6,995 Stash Points **GHECKOUT** M EMAIL MY BAG

ao.com

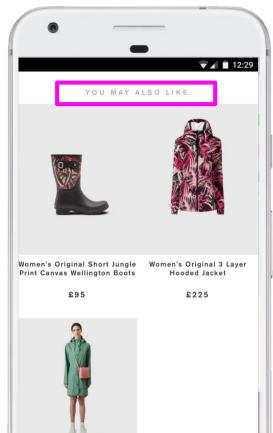


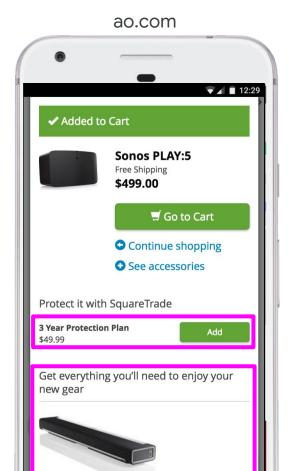
rei.com

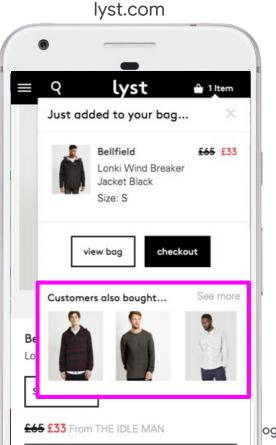


Bonus: upsell in cart

hunterboots.com



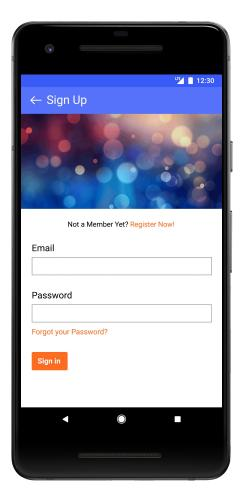




ogle

35%

Of users will abandon the checkout if a retailer does not offer guest checkout.



Allow checkout as guest

crutchfield.com ▼ 12:29 **CRUTCHFIELD** Need Help? Call 1.844.287.0518 Address / Payment / Review Account Login **Billing Address** Full Name * Street Address * optional Zip * Enter Zip for City & State

Phone *

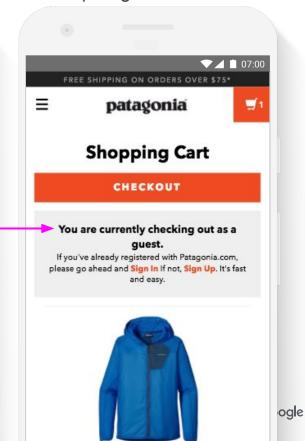
michaelkors.com 07:00 MICHAEL KORS SIGN IN CREATE AN ACCOUNT CONNECT TO FACEBOOK

CHECKOUT AS GUEST

You can create an account during checkout to

cause addresses and navement information so us

patagonia.com

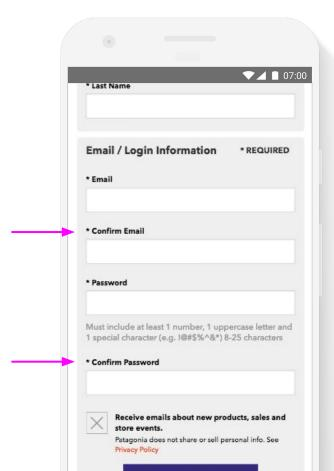


ogle

Add value prop around why create an account

mango.com petco.com novica.com ▼⊿ ■ 07:00 Login Verify Password Returning customer Remember Me E-mail I'm not a robot CREATE ACCOUNT reCAPTCHA Password Privacy - Terms Have an account? SIGN IN HERE sian in Keep me signed in ACCOUNT BENEFITS Sign in Enjoy these perks with your free account! Checkout as Guest Forgotten your password? Faster checkout Save time now and proceed directly to checkout. · Full rewards program benefits An account is not required to complete your purchase. New customer · Earn credits with every purchase However, you can enter a password on the final checkout page to complete your account registration. · Manage your wishlists Enter your e-mail address to continue with your · Curate your own collections purchase. If you wish, you can create an account later. checkout as guest Make microcredit loans · Spread happiness around the world E-mail I wish to receive the newsletter

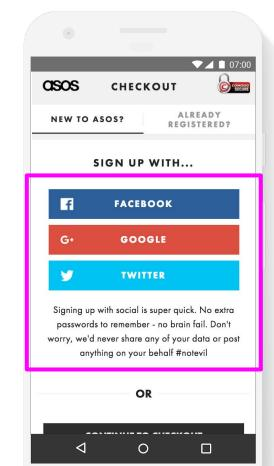
Additional: don't make users confirm account info

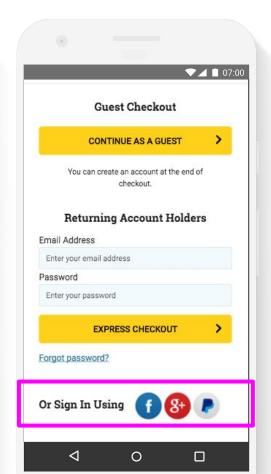


VS.

Let users sign up with social accounts

92% of users give up if they don't remember a username or password.





Consider integrating Google identity one tap sign up (2-4x higher sign-up rates)

Sign up new users with just one tap, without interrupting them with a sign-up screen. Users get a secure, token-based, passwordless account on your site, protected by their Google Account. More info.

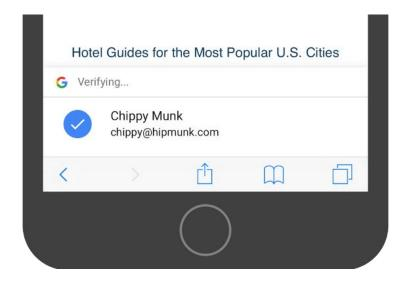
G Sign in to localhost with Google

Chippy Munk chippy@hipmunk.com

CONTINUE AS CHIPPY

One tap sign-up

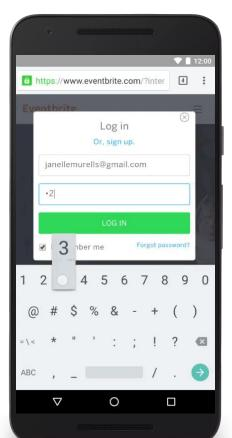
Sign in users automatically when they return to your site on any device or browser, even after their session expires. More info



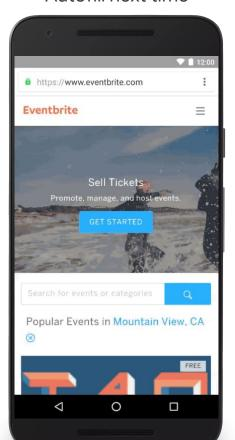
Automatic sign-in

Bonus: use credential manager API (aka smartlock) to reduce failed sign in later

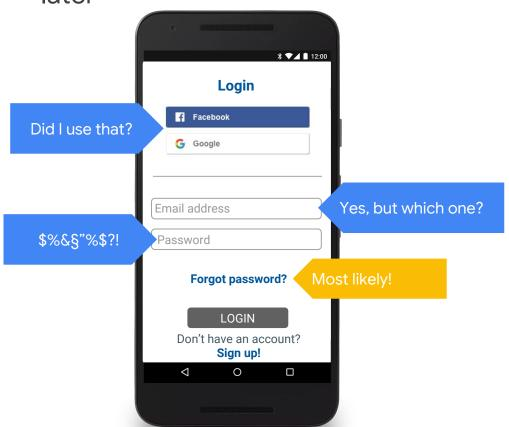
Detect & Save



Autofill next time



Use credential manager API (aka smartlock) to reduce failed sign in later



Why:

Most popular password (2015): 12345

2nd most popular: password

3rd most popular: 123456

8 billion assisted sign ins per month Works across devices

What:

- Saves password to browser
- Auto-signs in returning users


Google Developers implementation docs:

- Streamlining the sign-in flow using credential manager
 API
- Integration guide

Research: goo.gl/9FwBh4

Limit exit points during conversion flow

(only allow uses to go to homepage, back to cart or contact support... NO menu)

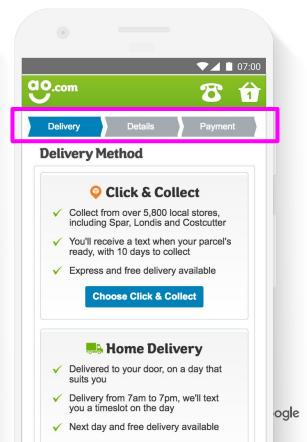


Use pagination if more than two steps in conversion flow

juniqe.com petco.com ao.com

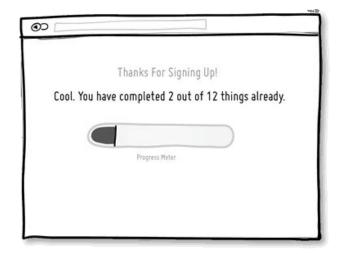


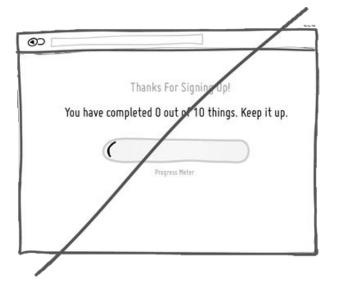
				▼⊿1	07:00
	p	etc	0.8	•	
1.	Shipping A	ddress	2	3	4
Shipp	oing Addr	ess			
* First	Name				
Last	Name				
Phor	ne				
' Ema	il				
۰	Yes, I wou	ld like to artners.	receive u	pdates	from



Try Upfront Progress instead of starting at zero

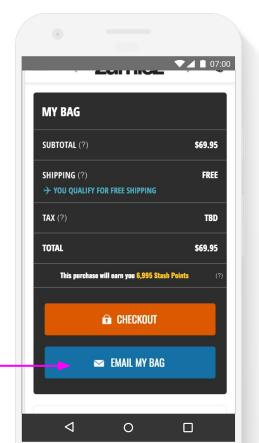
There is more motivation for getting things done the closer we are to completion



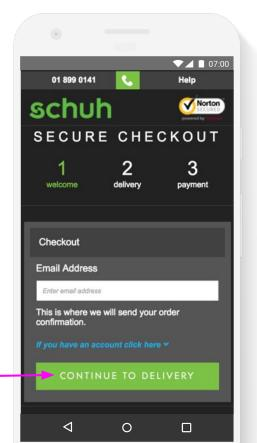


Have descriptive CTAs

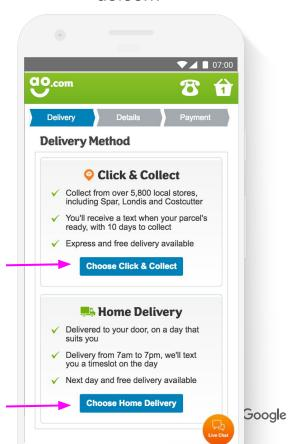
zumiez.com



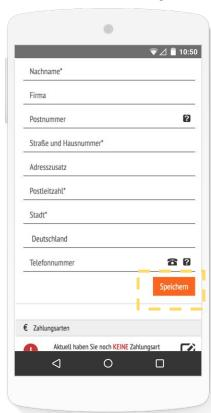
schuh.de



ao.com



Case Study: AllYouNeedFresh





What they did:

- Moving delivery date options to the start of the checkout process
- Adding a "continue to checkout" call to action in the basket at the bottom of the checkout
- Automatically determining the customer's credit card type rather than having users select from a drop-down
- Matching field length to the length of the input
- Exposing title options through segmented controls
- Using labels instead of placeholders for form fields
- Enlarging the "save" call to action and making it more noticeable by adding contrast

Results:

- Transactions via mobile grew 51%
- Mobile CVR improved 14%
- Drop-offs from order confirmation page dropped by 21%

Case study link

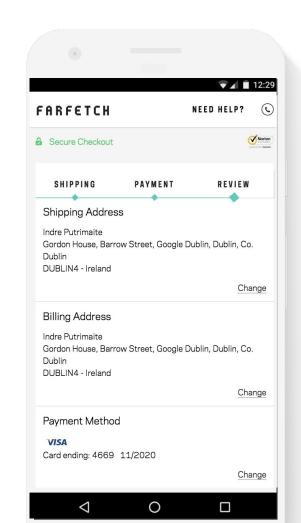
Before

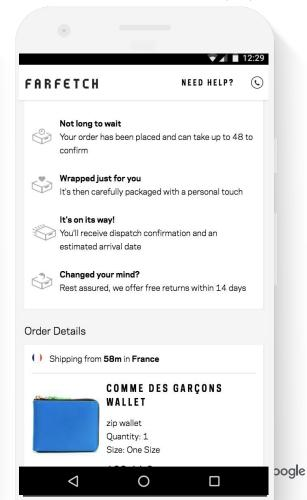
After

Google

Show summary before the checkout

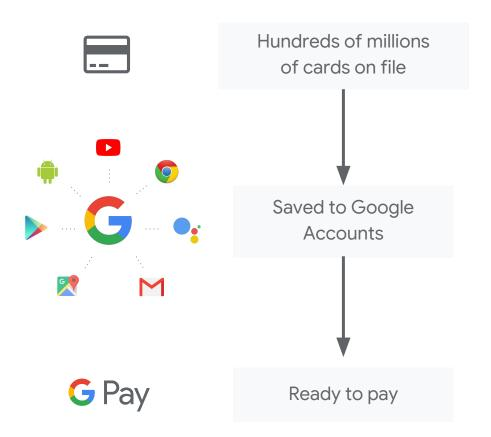
Once confirmed, show what happens next

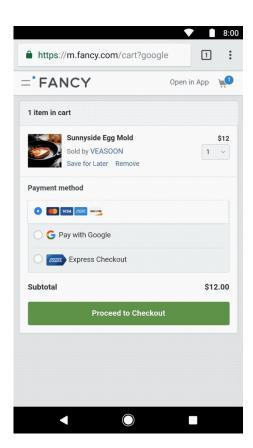




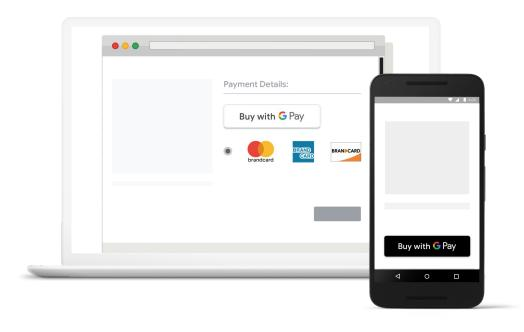
Google's Payment Solutions

The new Google Pay

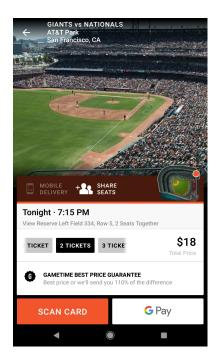




- Logged in and ready to pay
- One API that enables web & app
- (Integrate in under a week
- Available globally
- Checkout in a few clicks
- Higher conversion rates
 - Future proof
- \$ No fees







Have a profile? Sign in to enjoy faster easier checkout	No profile?
Email address	Checkout as a guest
Password	Buy with G Pay
Forgot Your Password? Don't have an account? Create one Checkout	

FANCY 1 item in cart Scanmarker Air Digital Highlighter \$100 Sold by Fancy Merchant Payment method WSA COZZE DECEMBE Google Pay Express Checkout Pay with Bitcoin Subtotal \$100.00 Buy with G Pay

Directly on product page

At guest checkout

At payment

What our partners are saying



Conversion Uplift

Customers who had Google Pay selected as their payment type were 65% more likely to complete their booking flow. (HotelTonight)

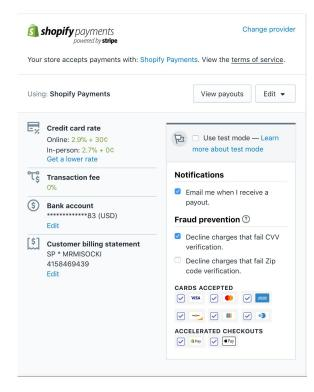
Customer Retention

We've found sustainable Google
Pay growth with its **share of Android App orders up 30%** weeks
after our promo ended. (Fandango)

Customer Acquisition

Since integration, 68% of Google Pay transactions were driven from new users; and 24% of these new users chose to create an account with B&H. (B&H)

Integrating with Shopify



How to Activate Google Pay:

Make sure your processor is supported by the Google Pay API.

From your Shopify admin, go to **Settings > Payment providers.**

- 1. In the section for your credit card payment provider, click **Edit.**
- in the Accelerated Checkouts section, select Google Pay.
- 3 Click Save.
- 4. Your customers can now use Google Pay to check out on your store.

Form Optimization

Playbook at a glance

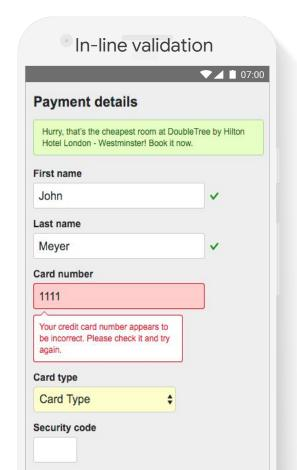
Creating frictionless experiences across the funnel (RETAIL)

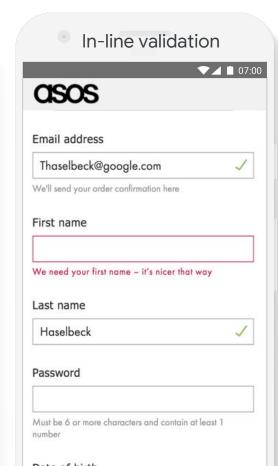
Home / landing p	age Menu & navigation	Search	Category / product Co	nversion	Form optimization
Section	Form Optimization		Ease of implementation	ı Impact	Key Metric
Key suggestion	Use inline validation & autofill		Medium	Medium	Form completion
	Reduce number of fields	 Remove optional fields Use full name instead of first/last Hide company and address line 2 Check billing as shipping by default 	Medium	Medium	Form completion
	Don't use dropdowns for inputs with < 4 options, instead opt for buttons		Easy	Easy	Form completion
	Use steppers, sliders, or open field input for numerical entry rather than large dropdowns		Easy	Easy	Form completion
	Use correct keypads		Easy	Easy	Form completion

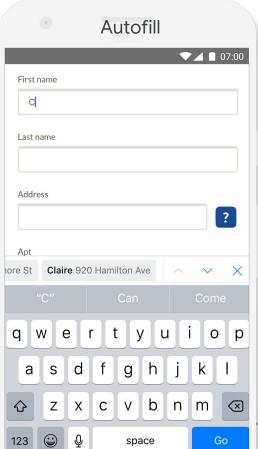
Typing on mobile is hard

me_every_time@

Use inline validation & autofill



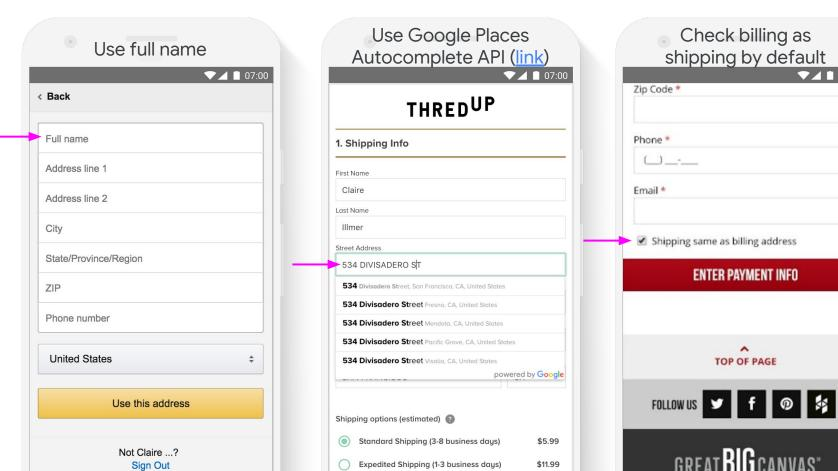




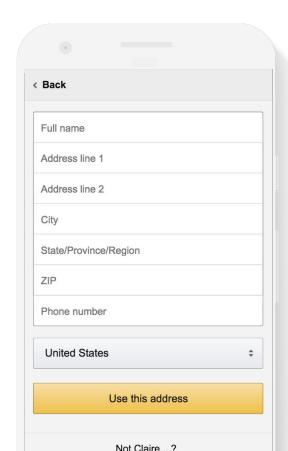
ogle

ogle

Reduce the number of fields



Reduce number of checkout fields



27% of users abandon orders due to a "too long / complicated checkout process".

Best performing e-commerce sites have 6-8 fields, total of 12 form elements.

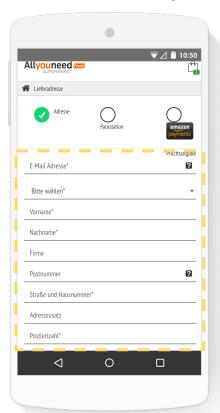
Average retail checkout flow has 14.88 form fields.

Optimize forms:

- 1. Use Full name field, lose the title.
- 2. Default Billing = Shipping address.
- 3. Collapse Address Line 2 + Company Name behind a link.

Full research.

Case Study: AllYouNeedFresh





After

What they did:

- Moving delivery date options to the start of the checkout process
- Adding a "continue to checkout" call to action in the basket at the bottom of the checkout
- Automatically determining the customer's credit card type rather than having users select from a drop-down
- Matching field length to the length of the input
- Exposing title options through segmented controls
- Using labels instead of placeholders for form fields
- Enlarging the "save" call to action and making it more noticeable by adding contrast

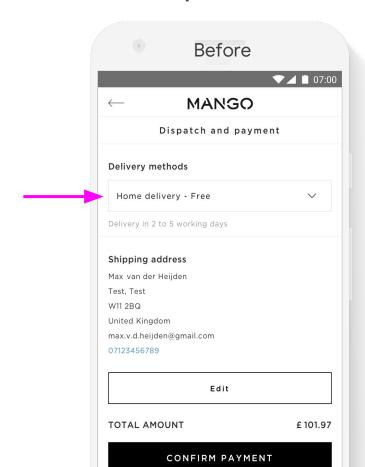
Results:

- Transactions via mobile grew 51%
- Mobile CVR improved 14%
- Drop-offs from order confirmation page dropped by
 21%

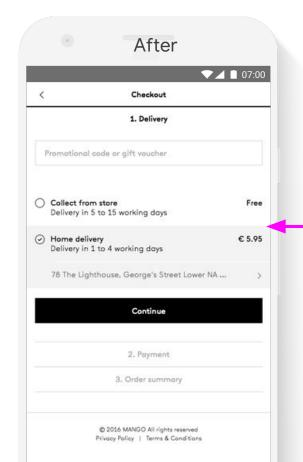
Case study link

Google

Don't use drop downs if less than 3 options



VS.



Case Study: AllYouNeedFresh





After

What they did:

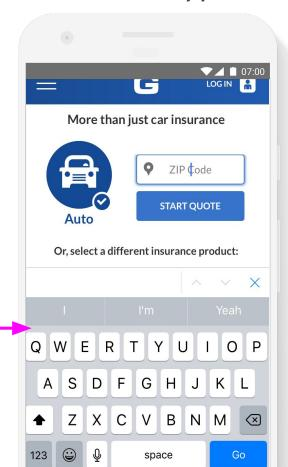
- Moving delivery date options to the start of the checkout process
- Adding a "continue to checkout" call to action in the basket at the bottom of the checkout
- Automatically determining the customer's credit card type rather than having users select from a drop-down
- Matching field length to the length of the input
- Exposing title options through segmented controls
- Using labels instead of placeholders for form fields
- Enlarging the "save" call to action and making it more noticeable by adding contrast

Results:

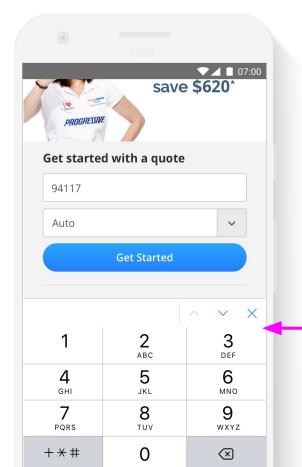
- Transactions via mobile grew 51%
- Mobile CVR improved 14%
- Drop-offs from order confirmation page dropped by 21%

Google

Use the correct keypads (phone, zip, credit card)



VS.



Ensure that the correct input type is used

Input Type	HTML	
number	<pre><input max="10" min="2" step="2" type="number" value="6"/></pre>	
email	<pre><input type="email"/></pre>	
url	<pre><input type="url"/></pre>	
date	<pre><input type="date"/></pre>	
range	<pre><input max="10" min="2" step="2" type="range" value="6"/></pre>	



Case Study: AllYouNeedFresh





What they did:

- Moving delivery date options to the start of the checkout process
- Adding a "continue to checkout" call to action in the basket at the bottom of the checkout
- Automatically determining the customer's credit card type rather than having users select from a dropdown
- Matching field length to the length of the input
- Exposing title options through segmented controls
- Using labels instead of placeholders for form fields
- Enlarging the "save" call to action and making it more noticeable by adding contrast

Results:

- Transactions via mobile grew 51%
- Mobile CVR improved 14%
- Drop-offs from order confirmation page dropped by 21%

Case study link

Before

After

Google

Thank You